

Woven natural fibers designed to keep out nature's worst

- · Coil and bag of nails included
- Easy installation
- Metric and U.S. widths
- Low profile design
- 20 ft. rolls
- 15 sq. in. per linear ft.



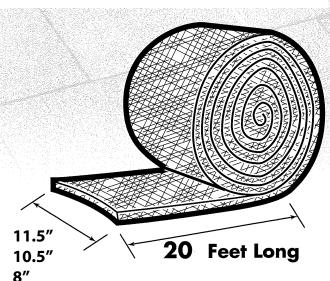


www.duraflo.com

1-800-461-5300

canplas

durafio Ridge Roll 20 ft. Rolled Vent



PART NO: 60RVA20MET, 60RVA20US,

60RVA208

Widths: 11.5", 10.5", 8"

LENGTH: 20 Feet **HEIGHT:** 0.887"

NET FREE AREA: 15 Sq. in. per linear foot

CODES AND STANDARDS:

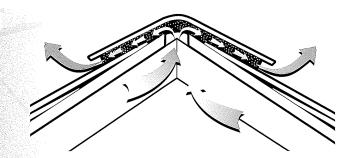


TDI

CATEGORY 2 HURRICANE RATED

COLOURS: BLACK

WARRANTY: 6 Months (See rep for details)




SPECIFICATION SHEET

INSTALLATION INSTRUCTIONS:



STEP 1: Remove ridge cap shingles along entire length of ridge.



STEP 2: Cut opening 3/4" on each side of peak (for ridge board cut 1 3/4" on each side of ridge). Leave overhang uncut at each end of ridge. Do not cut roof truss or ridge board.



STEP 3: Tack one end and unroll entire length of roll to ensure straightness. Multiple pieces simply butt together and tack down. No end plugs are required.



STEP 4: Install ridge cap shingles over top of vent using nails provided inside box. To ensure uniform look do not over drive nails. Ensure equal soffit ventilation.

Canplas Industries Ltd.

500 Veterans Dr., P.O. Box 1800 Barrie, Ontario **Canada** L4M 4V3 Tel: (705) 726-3361

Fax: (705) 726-2186
Toll Free: 1-800-461-5300



